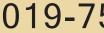


Aspira Square is a prime freehold business address that features 59 units of 2 storey and 3 storey shop offices. The first commercial hub in Gerbang Nusajaya is strategically located in close proximity to Johor Bahru city centre and 10km away from Singapore Tuas Checkpoint. The extensive road connectivity ensures easy accessibility via the upcoming Gerbang Nusajaya Interchange which directly links to Malaysia-Singapore Second Link Highway.

Aspira Square is perfectly positioned in the heart of Aspira residential precincts and nearby to the matured Gelang Patah town with excellent population catchment for steady consumer flow. The surrounding established neighbourhood with more than 1000 residences will generate high traffic volume and give your business the boost it needs.







© 019-758 3700
© 07-277 9007













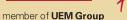












ASPRA

2 AND 3 STOREY SHOP OFFICE

CERBANG NUSAJAYA



Discover how a business space can also be a lifestyle hub. Located at the young, trendy and well-established place, Aspira Square offers excellent opportunities for business of every kind which includes restaurants, cafes, showrooms, clinics, laundromats, convenience stores, banks and many more. Fusing a modern facade that is eye-catching with versatile layouts, Aspira Square maximizes the potential of your business. The built-up sizes of the shop offices range from 3,017 sq.ft to 6,671 sq.ft.

The newest commercial hub is set for high capital appreciation. The lively ambience and conducive business environment allow for continued business growth. Aspira Square is an exciting development for a successful business and a rewarding future.

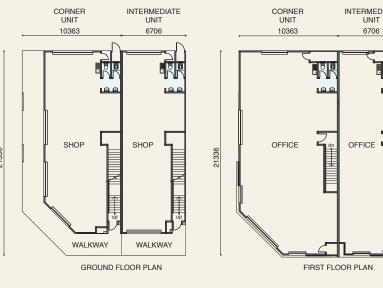


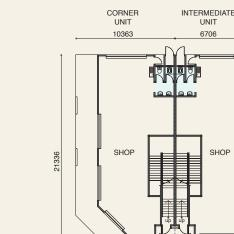
A HAVEN FOR BUSINESSES IN THE MOST LIVEABLE TOWNSHIP

Aspira Square is the place to create a lifestyle that is trendy and sophisticated. There is always something new for you to discover.

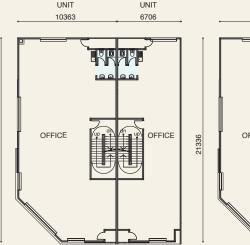




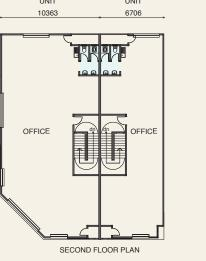




GROUND FLOOR PLAN



FIRST FLOOR PLAN



SITE PLAN

22' x 70' Double Storey Shop Office

34' x 70' Double Storey Shop Office (Corner)

22' x 70' Three Storey Shop Office

34' x 70'
Three Storey Shop Office (Corner)

Future Commercial

2 STOREY SHOP OFFICE

CORNER UNIT

Land Size: 34ft. x 70ft. Built-up Area: 4,471 sq.ft.

INTERMEDIATE UNIT

Land Size: 22ft. x 70ft. Built-up Area: 3,017 sq.ft.

3 STOREY SHOP OFFICE

CORNER UNIT

Land Size: 34ft. x 70ft. Built-up Area: 6,671 sq.ft.

INTERMEDIATE UNIT

Land Size: 22ft. x 70ft. Built-up Area: 4,580 sq.ft.